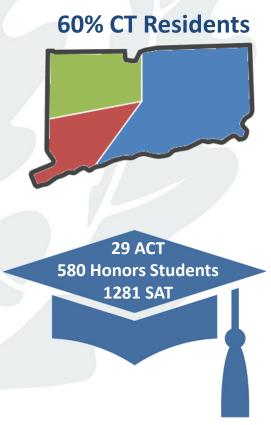
UCONN

Preliminary

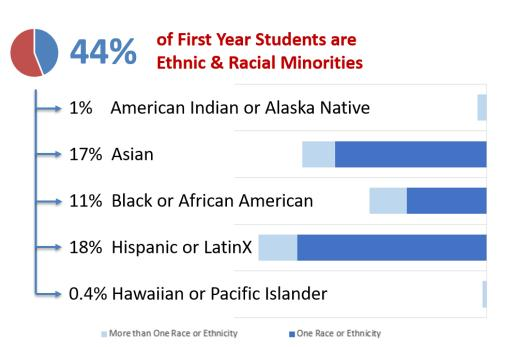
New Student Enrollment Update

Fall 2020

Fall 2020 Highlights Storrs First Year: 3,830



Preliminary Data



Individual percentages add to greater than 44%, because a growing number of students identify with multiple races or ethnicities.

More than 300 International First Years at Chinese Partners

> 22% Federal Pell Recipients

More than **1 in 4** First Generation



Fall 2020 Highlights Regional First Year: 2,025

93% CT Residents 29 Stamford Honors Students 1082 SAT

Preliminary Data



of First Year Students are Ethnic & Racial Minorities

2% American Indian or Alaska Native
16% Asian
19% Black or African American
26% Hispanic or LatinX

→ 0.3% Hawaiian or Pacific Islander

More than One Race or Ethnicity

One Race or Ethnicity

Individual percentages add to greater than 59%, because a growing number of students identify with multiple races or ethnicities.

52% Federal Pell Recipients

More than **1 in 2** First Generation



Fall 2020 Highlights Transfer Students: 1,000

- 750 Transfers at Storrs
- 250 Transfers at the regional campuses
- Transfers from 253 colleges & universities (Including all 13 Connecticut Community Colleges)
- 89% are Connecticut residents; 11% nonresidents
- 34% are Federal Pell Grant Recipients




Preliminary Data

New Student Financial Aid Highlights

	Fall 2018	Fall 2019	Fall 2020	Difference
New First Years receiving Federal Pell Grant	28%	29%	33%	+4%
New First Years receiving some form of financial aid (loans, grants, scholarships, etc.)	75%	84%	87%	+3%
New Transfers receiving Federal Pell Grant	33%	30%	34%	+4%
New Transfers receiving some form of financial aid (loans, grants, scholarships, etc.)	76%	74%	75%	+1%

UCONN



Fall 2020 Enrollment Summary

	Fall 2019 Actual	Fall 2020 Target	Fall 2020 Actual
Storrs First Year	3,603	3,675	3,830
Storrs Spring Admission	121	175	226
Storrs Transfers	735	750	750
Regional First Year	1,617	1,625	1,799
Regional Transfers	216	200	250
Total New Students	6,292	6,425	6,855
	Fall 2018	Fall 2019	Fall 2020
Total Undergraduates*	23,466	23,430	23,896
Preliminary Data * Degree Seeking Only			UCON

* Degree Seeking Only

Questions?

Nathan Fuerst, Vice President

Division of Enrollment Planning & Management

nathan.fuerst@uconn.edu

486-1463

Fall 2021 Class - Virtual Experiences:

https://admissions.uconn.edu/virtual-experiences

Live Event Series Information Sessions (in English and Spanish) Tour Sessions (unveiling new 360 Tour soon!) One-on-One Chats with Admissions Officers One-on-One Chats with Students UConn On-Demand Sessions

